

# Respiratory Illness Report - Week ending December 21, 2024

Published December 27, 2024

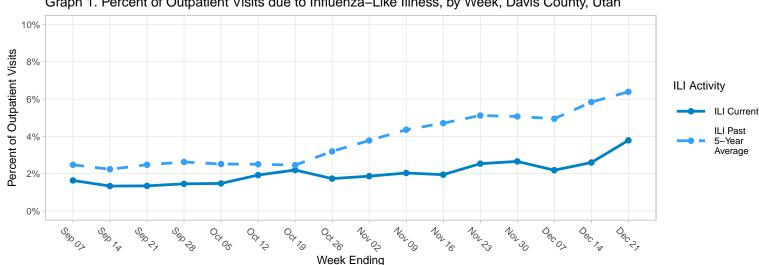
#### Overview

Influenza: Nationwide, seasonal influenza activity continues to increase across the country. In Utah, influenza-like illness (ILI) and influenza hospitalization trends continue to increase, but overall severity is still low. In Davis County, ILI activity increased from minimal to low severity.

COVID-19 Wastewater Surveillance: As of December 19, viral concentrations of SARS-CoV-2 in wastewater increased in Davis County. The Central Davis site (Kaysville/Farmington/Fruit Heights area) is in the Watch category and the remaining three sites in the county are all in the Elevated category. Explore statewide wastewater surveillance data at https://avrpublic.dhhs.utah.gov/uwss/.

### Influenza-Like Illness

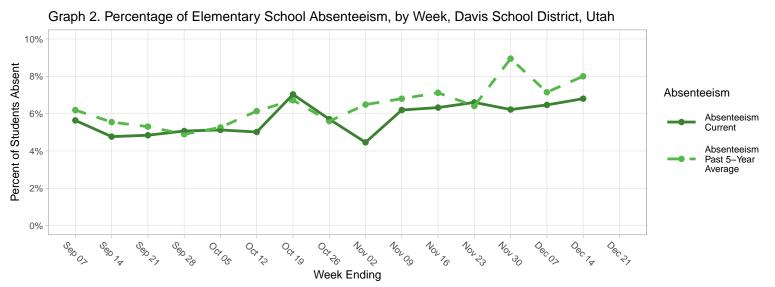
Graph 1 displays the weekly percentage of outpatient visits due to influenza-like illness (ILI). For comparison, the dashed line shows the previous 5-year average (2019-2023) of ILI activity. This week's ILI rate was 3.8%.



Graph 1. Percent of Outpatient Visits due to Influenza-Like Illness, by Week, Davis County, Utah

#### School Absenteeism

Graph 2 displays the weekly percentage of elementary school absenteeism in Davis School District. For comparison, the dashed line shows the absenteeism rate of the previous 5 school years (school years beginning 2019-2023). This week's absenteeism rate is unavailable.



## **Emergency Department Visits**

Graph 3 displays the rolling 7 day average of the percent of emergency department (ED) visits due to COVID-19, influenza, and respiratory syncytial virus (RSV). These data are obtained from syndromic surveillance and only consider the diagnosis discharge codes for each condition. Table 1 presents two data points for each virus: the current trend of ED visits (increasing, decreasing, or no change), and the percent of ED visits due to each during the currently reported week.

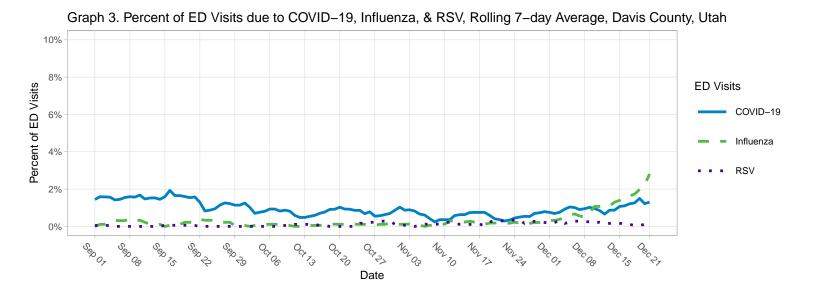
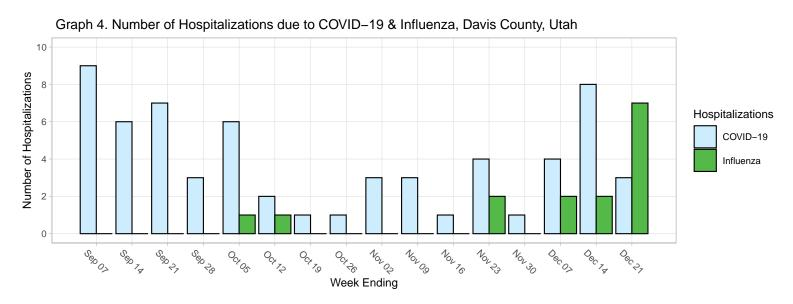


Table 1: Recent Trends of ED Visits, Davis County, Utah, for Week Ending Dec 21, 2024

Virus	Trend	Percent of ED Visits
COVID-19	Increasing (last 14 days)	1.3 %
Influenza	Increasing (last 14 days)	2.8 %
RSV	Decreasing (last 14 days)	0.2 %

## Hospitalizations

Graph 4 displays the weekly number of hospitalizations due to COVID-19 and influenza.



Davis County Health Department – Division of Communicable Disease & Epidemiology
22 S. State Street, Clearfield, UT 84015 – Website: daviscountyutah.gov/health – Phone: (801) 525-5200 – Fax: (801) 525-5210